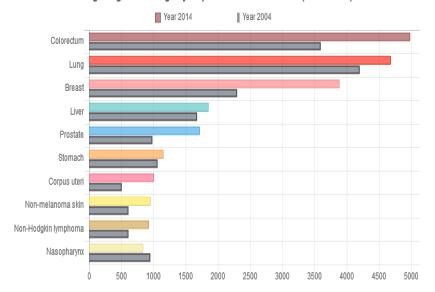
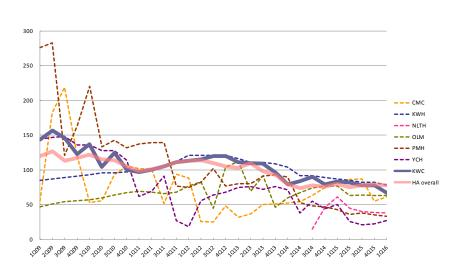


Hong Kong Cancer Registry: Top 10 Cancers - Incidence (Both Sexes)





SUR 90th percentile of waiting time of Routine cases (weeks)





Training and Credentialing of colonoscopy performed by FM specialist in KWC

> >100 and passing the

Sigmoidoscopy

course and organized by Hospital

CUHK or



priviledge in doing

CERTIFICATE OF ATTENDANCE st

This is to certify that

Hands-on Basic Skills in

Colonoscopy Workshop

The Chinese University of Hong Kong S.H. Ho Centre for Digestive Health Jockey Club Bowel Cancer Education Centre



Technical Skills

Key Landmark identification (y/n)

Hong Kong 10-11 March 2011

Directly

supervised without

Enhancing

Organised by Tl at the N

Director

Anaesthesi

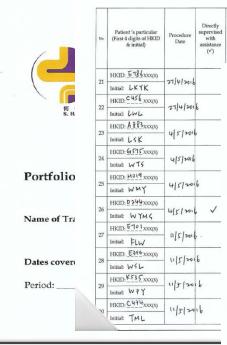
The Hong Kon

CERTIFICATE NO.: ESSW20

Institute of Digestive Dis he Chinese University

attenc

Course Directe CUHK Institute of Dige



Flexible Sigmoidoscopy Assessment Form

Scope insertion in (cm) or landmark:

Polyp

Complication

(y/n)

Criteria		Grade	Comments
Assessment	consent, communication		
★ Obtains i	nformed consent using a structured approach		
-	Satisfactory procedural information	A	
-	Risk and complications explained	(62)	
-	Co-morbidity	A	
-	Opportunity for questions		
★ Demons	rates respect for patient's views and dignity during the		
procedu	re	A	
★ Commu	nicates clearly with patient throughout, including the results of	1.5	
the proce	edure with appropriate management and f/u plan		
Endoscopic	skills during insertion and procedure	В	
☆ Checks endoscope function before intubation		B	
☆ Perform	s PR	A	1
* Maintair	s luminal view / inserts in luminal direction	A	
* Aware o	f patient's consciousness and pain, and takes appropriate	A	
action		B	-
☆ Uses tore	que steering & control knobs appropriately	N/A	
⇒ Uses dis	tension, suction & lens washing appropriately		
* Recogni	ses and logically resolves loop formation		
☆ Uses por	sition change and abdominal pressure to aid luminal views	A	
☆ Comple	tes procedure in reasonable time	0.00	
Diagnostic	and therapeutic ability	A	
* Adequa	te mucosal visualisation	A	
* Recogni	ses key landmarks of left colon or incomplete examination	8	
★ Accurate identification & management of pathology		N/A	
* Recogni	* Recognises & manages complications appropriately		

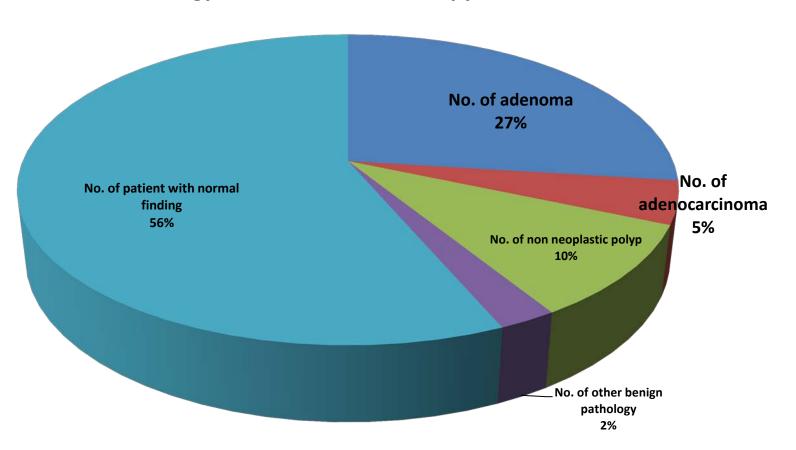
* Critical Point

☆ Minor Point

- Highly skilled performance
 Competent and safe throughout procedure, no uncorrected errors
 Some standards not yet met, aspects to be improved, some errors uncorrected
 Accepted standards not yet met, frequent errors uncorrected
 Not applicable

Colonoscopy performance of FM specialist Audit 2016

Pathology found in 537 colonoscopy in audit 2016



Quality Indicator statistic of colonoscopy performed by Family Physician in KWC compared with international benchmark

