## MANAGEMENT OF HIGH RISK DIABETIC AND HYPERTENSIVE PATIENTS IN THE PIONEER COMMUNITY HEALTH CENTRE--TIN SHUI WAI COMMUNITY HEALTH CENTRE

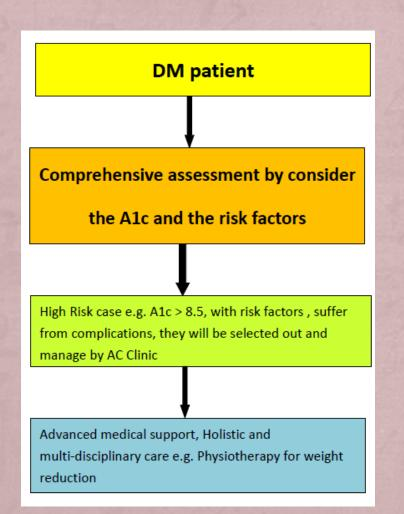


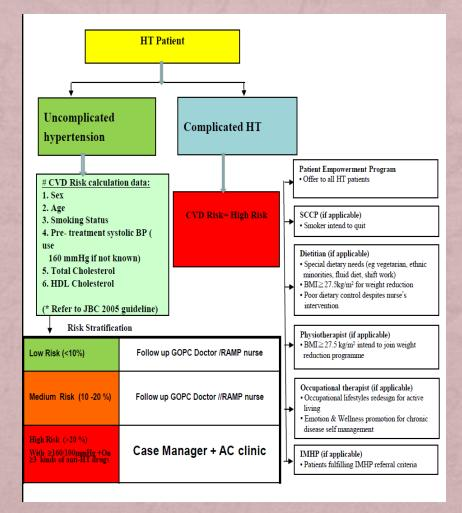






## WORKFLOW



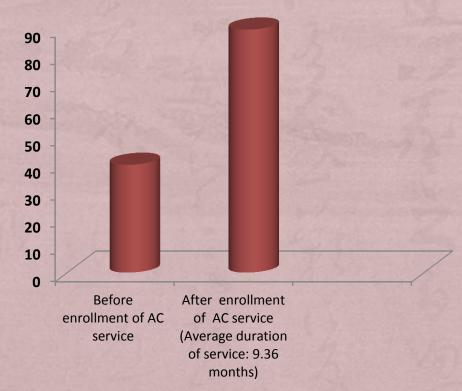


## RESULT

	Average A1c	% of A1c less than 7	Average LDL
Before enrollment of AC service	8.78	0	2.90
After enrollment of AC service (Average duration: 5.25 months)	8.39 (P<0.001)	20 (P<0.001)	2.68

**DM Patient** 

## Percentage of patient has BP less than 140/90



**HT Patient**